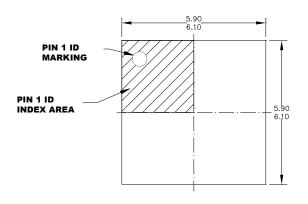
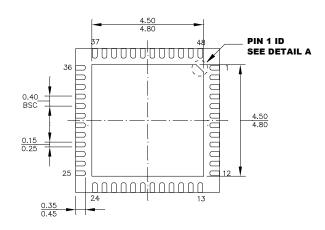

## **PACKAGE OUTLINE DRAWING FOR 48L QFN (6X6MM)** MF-PO-D-0107 revision 0.0

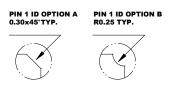




**TOP VIEW** 

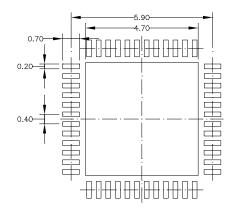
**BOTTOM VIEW** 





**SIDE VIEW** 

**DETAIL A** 



**RECOMMENDED LAND PATTERN** 

## **NOTE:**

- 1) ALL DIMENSIONS ARE IN MILLIMETERS.
- 2) EXPOSED PADDLE SIZE DOES NOT INCLUDE MOLD FLASH.
- 3) LEAD COPLANARITY SHALL BE 0.10 MILLIMETERS MAX.
- 4) JEDEC REFERENCE IS MO-220, VARIATION VJJE-1.
- 5) DRAWING IS NOT TO SCALE.